## Knightsbridge Asset Management, LLC

October 23, 2017

## Fall Quarterly Commentary



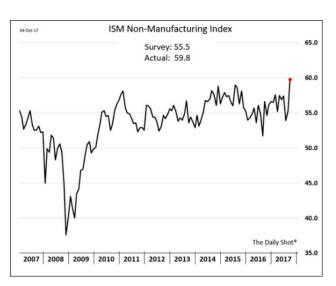
"No man is so foolish but he may sometimes give another good counsel, and no man so wise that he may not easily err if he takes no other counsel than his own. He that is taught only by himself has a fool for a master."

Hunter S. Thompson, 1937-2005
Journalist and Author

Though the seething pits of humanity at the New York Stock Exchange and Chicago Mercantile Exchange, with their traders all shouting at each other, are largely things of the past, that is still what markets basically are: a bunch of people shouting different things. A market price is the price at which the same amount of people are buying as are selling. Even if that price is falling, each tick represents the price where an equal number of buyers and sellers came together. Buyers think the price will go up, sellers think the price will go down, and hence market prices also reflect the balancing of disagreement.

As such, one cannot successfully navigate the investment landscape by listening to everybody, as one will end up perplexed after receiving perfectly conflicting advice. But does this also mean one should not listen to anybody? We think that is overkill. Instead, we seek to tune out almost everyone and carefully listen to only those voices we believe are "smart". Others are ignored, even if they sound "smart". We especially pay attention when those to whom we listen challenge our current beliefs, which has happened recently.

In the past we've talked about how effect politics economic growth, and specifically that economic growth wouldn't be accelerating in the near term due to recent political changes. this indeed had been the case until multi-year-high recent readings from the ISM's Manufacturing PMI and Non-Manufacturing PMI Indexes<sup>1</sup>. These high readings indicating increased economic activity would have caught our attention on their own, but we especially took note when we heard famed deal-maker Sam Zell talking about how, whatever misgivings one might have concerning the Trump Administration, it is certainly pro-business and the roll back of regulations is starting to unleash economic activity. People railing against regulations are a dime a However, it matters more dozen. coming from Zell, who puts money behind his opinions and who has a history of correctly calling large shifts in economic behavior<sup>2</sup>. Could this be happening?





<sup>&</sup>lt;sup>1</sup> The ISM Manufacturing PMI Index is based on monthly surveys of several hundred purchasing managers regarding the direction of employment, production, inventories, new orders and supplier deliveries. The ISM Non-Manufacturing (Services) PMI Index is based upon monthly surveys of several hundred purchasing managers regarding the direction of business activity, new orders, employment and supplier deliveries.


<sup>&</sup>lt;sup>2</sup> We recently enjoyed his very readable autobiography, <u>Am I Being Too Subtle?</u>

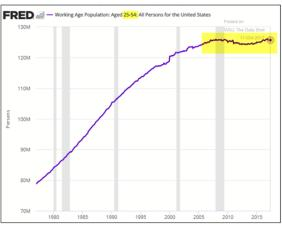
It might be. While we stand by our prediction that little will be accomplished legislatively<sup>3</sup>, we have also said that action is much easier on the deregulation side. We see it anecdotally in many areas; here are just a few examples:

- New payday lending regulations were stalled and ultimately watered down when issued. The Consumer Finance Protection Bureau's lead enforcer just stepped down and we shall see if these new regulations are even enforced at all.
- Recent appointments enabled a regulatory panel to vote in favor of removing AIG from the list of Systemically Important Financial Institutions (SIFIs), allowing the insurer to operate with more flexibility.
- The Environmental Protection Agency recently repealed Obama era rules which sought to limit emissions from coal plants (the Clean Power Plan).

Because Trump assumed office lacking the usual political establishment followers typically used to fill administration posts, he has often turned to former industry veterans and lobbyists to run the agencies that are supposed to regulate their industries. How could this not affect the regulatory landscape? We had not thought deregulation would make a very large difference in business activity and GDP, but between Zell's comments and recent macro strength readings, i.e. the ISM data previously mentioned, perhaps it will. In fact, we have become open to the possibility that we could be in for a longer, stronger economic expansion, potentially historic in length.

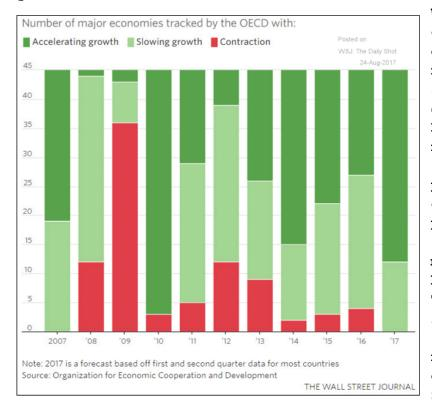
However, any increase in growth will still have to contend with one of the big reasons behind subpar GDP growth this decade: the absence of growth in the prime working age population. This cohort is not set to resume growing again until the year 2022. We find it kind of amazing that people don't talk about this input more. Wе politics is a little more fun to discuss than demographics.





<sup>&</sup>lt;sup>3</sup> It is worth noting that Warren Buffett, who we of course also listen to, recently said the passage of a tax cut in 2018 is probably more likely than people think. However, he did not tie this possibility to faster economic growth.

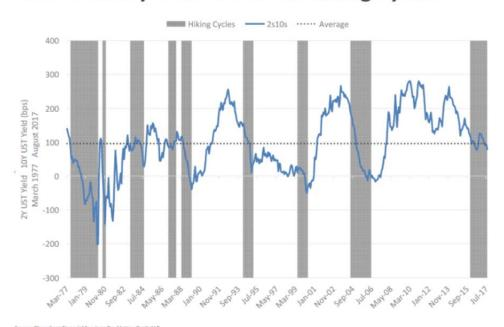
Certainly part of the economic strength seen recently does not have to do with U.S. politics, as it is global in nature. For the first time in a decade, all 35 OECD economies are growing at the same time. So it's not just American vibrancy, we are seeing synchronized global growth.



We have been somewhat concerned with the risk recession, but number of market signals pointed out by Jeffrey Gundlach DoubleLine, dubbed the new "bond king", lead us to think perhaps our recent caution may have been premature. For example, yield curve, meaning the difference the between 10-Year Treasury yield and the 2-Year Treasury yield, inverted (i.e. became negative) before each five the past recessions began.

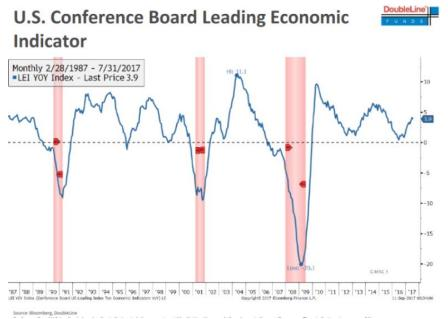
## U.S. Treasury 2s to 10s & Fed Hiking Cycles



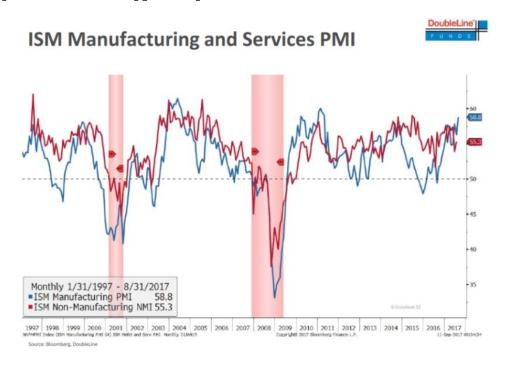


Source: Bloomberg Financial Services, DoubleLine Capital LP
2s to 10s = U.S. 2 --year Treasury vs. 10-year U.S. Treasury, GT10 = US 10 Year Treasury Bond. GT02 = 2 year U.S. Treasury bond. You cannot invest directly in an index.

The current yield curve is not near inversion; in fact, despite flattening recently, the 10-year minus 2-year steepness is near its longer term average (the dotted horizontal line on the above chart).



The chart above tracks the U.S. Conference Board Leading Economic Indicator, which is a composite of especially economically sensitive indicators, and below that we again show the ISM Manufacturing and Services PMI. Recessionary periods are represented by the red bars on both charts. Recent readings have generally been trending upward and away from levels typically seen before a recession.





Finally, investment grade corporate bond spreads4 (the extra yield over Treasuries) have been tightening whereas typically are widening they when heading into an economic slowdown. All of these confirm indicators that is not at all close to tipping into recession in the near term.

Does our more positive economic outlook mean we shouldn't be cautious? No. The time to be

greedy is when others are fearful and we are still attempting to somewhat stifle our greed.

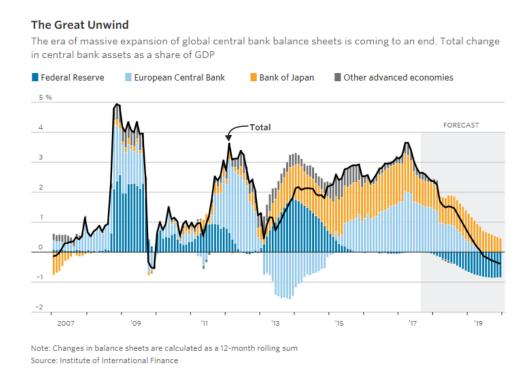
For one thing, large developments with interest rates might rock the boat. More specifically, this month the Fed is reversing its "quantitative easing" program, i.e. it is no longer printing money to buy bonds but is instead selling bonds<sup>5</sup> and sticking the cash in a giant sock drawer (sadly only metaphorically). While this got decent amount of financial press... we feel like it hasn't resulted in sufficient financial discussion. Certainly, it hasn't punctuated the general psyche like when the Fed started buying bonds. Does everyone remember people screaming about the Fed's "non-stop printing of money"? Where is the jubilation at the outset of the opposite? once called quantitative easing "lending money into existence"... well starting this month it is now being "repaid into oblivion". This is a big change worth noting, not only for its direct effect on the market reality but also the potential effect on market psychology. At the very least, the constant selling of bonds is a new, persistent, and increasing force for higher long-term rates (though of course, this force may be overwhelmed by the other myriad forces of the economy and global capital markets). As a refresher, the Fed had been buying Treasury and mortgage-backed bonds from late 2008 through late 2014, reducing supply and driving prices up and yields down. effectively be selling \$10 billion of those bonds per month (\$6 billion of Treasuries and \$4 billion of mortgages), and increasing the monthly sales by \$10 billion each quarter until it is finally selling

 $^4$  Referred to in the chart as USD IG OAS bps, which stands for U.S. Dollar Investment Grade, Option Adjusted Spreads, in basis points  $(1/100^{\rm th}~{
m of}~{
m a}$  percentage). Enough acronyms for you?

<sup>5</sup> Ok, technically it is mostly not selling bonds but rather letting them get repaid and then not reinvesting the proceeds… but it's functionally the same.

\$50 billion worth of bonds per month a year from now. \$50 billion here and \$50 billion there and pretty soon you're talking real money.

On interest rates, we will take another cue from Mr. Gundlach, who we will sum up as saying rates are done declining (though he's been saying this for a while and was arguably early). Thus we are retiring our "rates are never going up" mantra and replacing it with, "rates might be going up in the future, but probably not immediately, and not very far". It's less catchy we realize. Despite the change of direction in money printing/money destruction at the U.S. central bank, U.S. interest rates will be effectively capped by low foreign interest rates, until foreign central banks too change tack, which is not imminent.



Nevertheless, it's the end of an era... which was part of our motivation in increasing our weightings in certain financial stocks, as they are beneficiaries of higher rates (and more importantly, they were trading at uncommanding valuations).

We will offer a word on rising rates: don't be too scared. Rising real rates (not high nominal rates that lag inflation) are actually beneficial to the investor, because they mean his or her money will be growing faster in the future, even if values take a hit in the short term. Simply put, high rates are good for savers, and bad for borrowers. We expect most of our readers are in the former category.

We will close with our answer to a frequent question: is the U.S. stock market overvalued? No, despite the market's advance, we wouldn't go so far as to say it is overvalued; the high prices and multiples appear to be justified by a strong economy and low rates. However, the market is expensive, which does leave it vulnerable if and when these conditions change. We anticipate this to occur more "eventually" than "imminently". The stock market has returned 15% so far this year, an excellent return with potentially more on the way. We should enjoy it; it will not always be so.

We thank you for the trust you place in us.

Sincerely,

John G. Prichard

Miles E. Yourman

Past performance is not indicative of future results. The above information is based on internal research derived from various sources and does not purport to be a statement of all material facts relating to the information and markets mentioned. It should not be construed that the information in this commentary is a recommendation to purchase or sell any securities. Opinions expressed herein are subject to change without notice.

JOHN PRICHARD Miles & Yourman